

www.fos-lighting.eu



The Best Led Screen System - Shipping NOW - Want to Learn Why ?





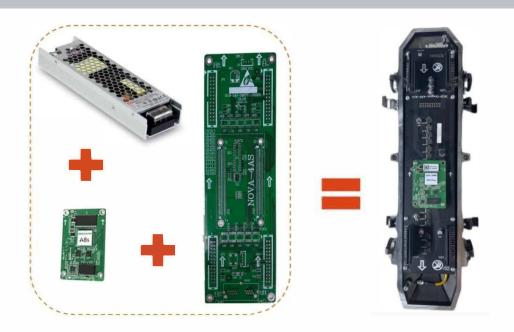
ICON 3.9 IP

Bespoke 3.9mm led screen outdoor IP65 panel 50x50 cm, module size 50 cm , high contrast ratio, curve function, easy intallation ,hight precision ,fast maintence , SMD 1515 RGB led,super light 8kg, die casting aluminium housing, easy installation



ICON 2.6

Bespoke 2.6mm led screen panel 50x50 cm, module size 25cm, high contrast ratio, curve function, easy intallation ,hight precision ,fast maintence , SMD 1515 RGB led, super light 8kg, die casting aluminium housing, easy installation and maintenance, A5S Novastar input card, brightness 4500cd/m, refresh freq. 3000Hz, IP65. and maintenance, A5S Novastar input card, brightness 800cd/m, refresh freq. 3000Hz, IP30.



Modular Feature

Three in one: The power supply and systems cards are integrated in one unit for quick replacement, and we also take a whole power supply box as a spare part unit for easy and fast maintenance.



Universal Module

Not needed to distinguish left/right modules or up and down module , our module is universal , can fit anywhere.




Curved Function

Icon Led Panels can installed at several curved angles , 5 angles available . -5°, -2.5°, 0°, +5°, +2.5°




Edge and bottom protection

Endge foltable protection and high heel design for protection edges and bottoms.




Fast lock for quick curved insatllation

Fast lock for left & right lock for up & down and quick curved installation.



Quick insatllation from one person.

Lightweight panels and special handles for installation from one person.



Regular panel

Icon panel

Ultra black module design

Ultra black module design for high performance and the screen is off.





Hybrid Hanging Beams

Same hanging beam can used for hanging and floor installation